
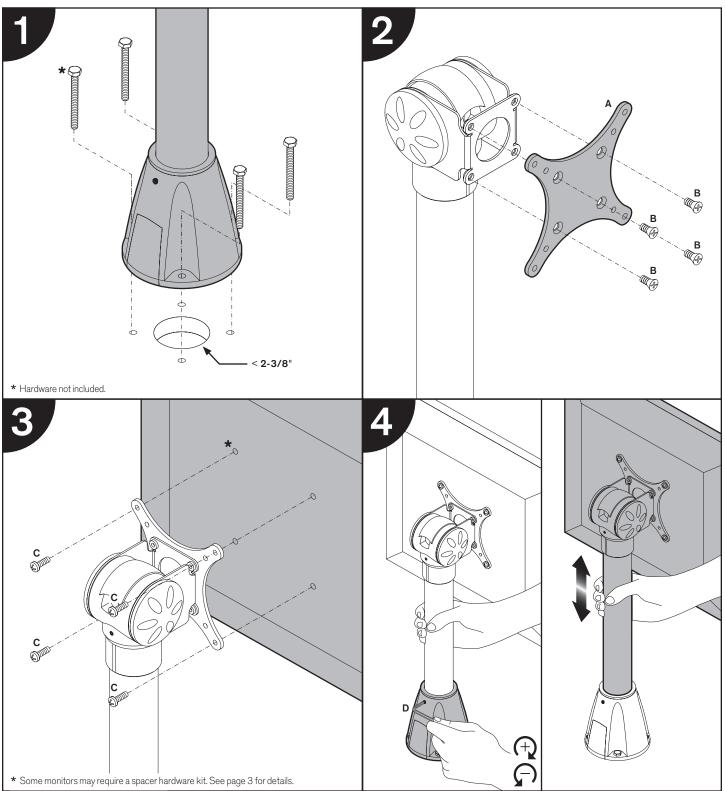
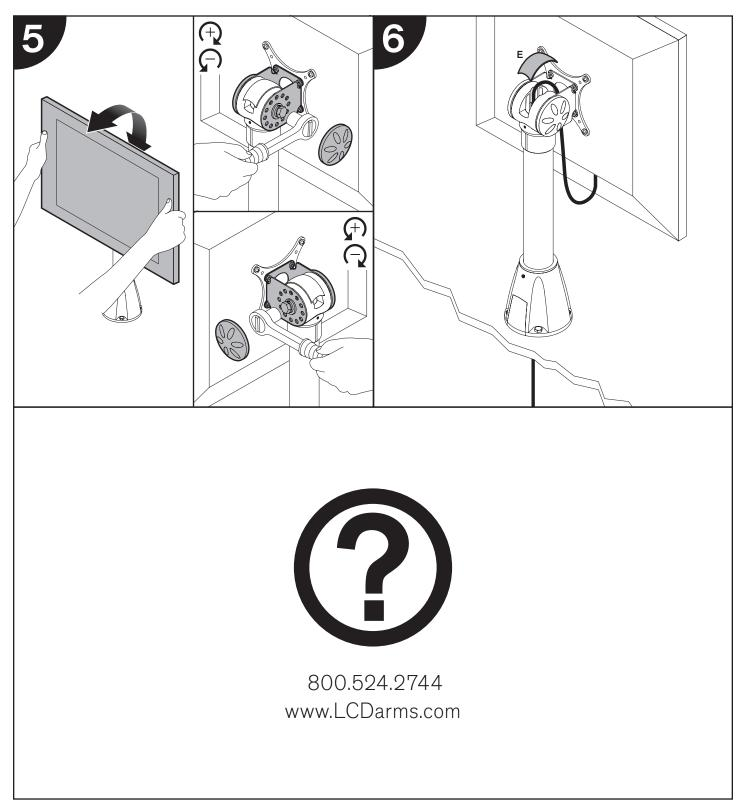


MODEL 9189 Installation Instructions





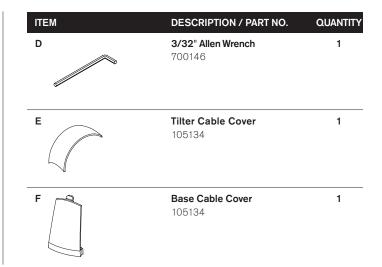
www.LCDarms.com 800.524.2744



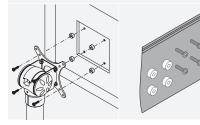


MODEL 9189 Parts List

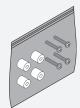
ITEM	DESCRIPTION / PART NO. QUANTITY
A	75/100mm VESA[®] Adapter Plate 1 105587
B	10-32 x 3/8" Phillips Flat Head Screw 1 702281 (4-pack)
c C	M4 x 12mm Phillips Pan Head Screw 1 702096 (4-pack)



OPTIONAL SPACER KITS In some cases, the mounting surface on your monitor may be recessed further than permitted by VESA® standards. As a result, a spacer kit may be required.







.5" Spacer Hardware Kit (4) .5" Spacers (4) M4 x 25mm Phillips Pan Head Screws Order # P404923-C

www.LCDarms.com 800.524.2744

This product is protected by one or more of the following U.S. Patent Nos. and other United States and foreign patents applied for. 119,345, 119,346, 1,324,842, 2,470,525, 6,076,785, 6,273,383, 6,409,134, 6,478,274, 6,499,704, 6,505,988, 6,609,691, 619,606, 6,719,253, 6,726,167,6,736,364,6,678,105,6,854,698,6915,994,6,935,883,6,955,328,6,983,917,6,986,483,7014,157,7017,874,7048,242,7059,574,7063,296,7066,433,7066,435,7389,965,7665,699,D435,852,D491,952,D492,893,D570,853,D575,293.