A-STSCB

Technical Specifications Sit-to-Stand Workstation Desk Clamp

General Features

Maximum load and desk depth:

13.0KG (28.6Lbs)

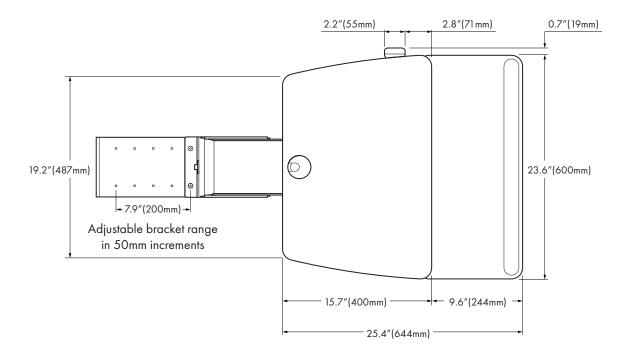
Maximum supported desk depth: 31.5"

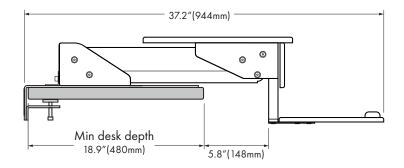
Included hardware:

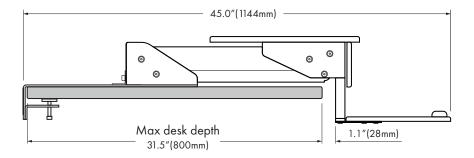
All fasteners and hardware included.

- Keyboard Tray.
- Cable Management through worksurface.
- Minimal desk footprint.
- Supports all VISIDEC and Focus and SYSTEMA monitor mounts (within specified load capacity).

Dimensions







Dimensions

