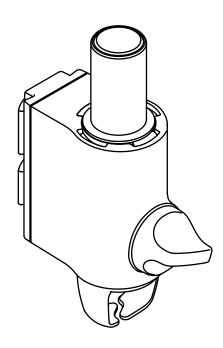


# Post Clamp

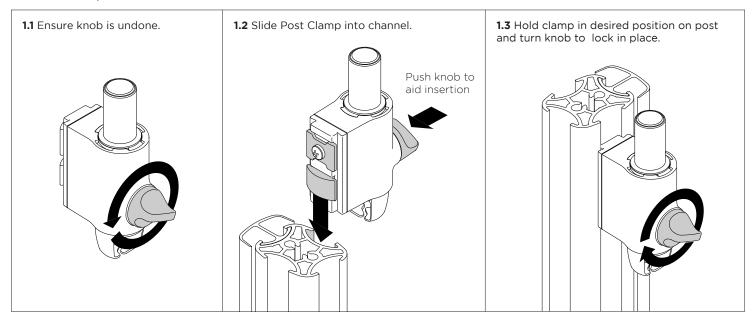


# COMPONENT CHECKLIST Desk H Wall REQUIRED TOOLS • All tools provided

## IMPORTANT INFORMATION

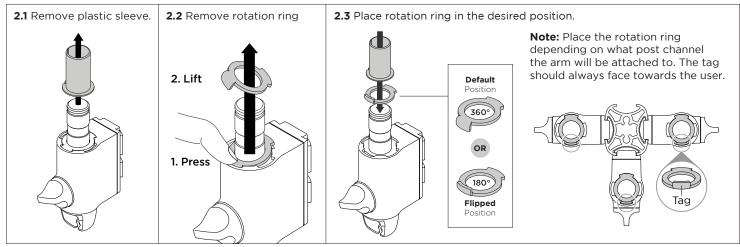
- ! Please ensure this product is installed as per these installation instructions.
- ! This product is compatible with AWM Series Arms, Posts and Wall Channels.
- The manufacturer accepts no responsibility for incorrect installation.

### 1. Fix Clamp to Post or Wall Channel



### 2. Set arm rotation to 180° (optional)

Note: default arm rotation is set to rotate 360°



### 3. Fit AWM Series arm to Post Clamp

